

Windows Services - All roads lead to SYSTEM

This article discusses the implications of misconfigurations of Windows Services. These are often discovered in today's applications and could result in arbitrary code execution and the escalation of privileges. In fully patched Windows environments, a badly implemented service is among the most common attack vectors an attacker can pursue.

A Windows Service is a program that is not tied to any interactive user sessions and consists of at least one binary file. Services are analogous to UNIX daemons. They can be implemented as system drivers or as executables/DLLs and can be configured to start at different stages of the boot process. Examples of Windows Service types are kernel drivers, file system drivers, services which run in their own process and services which share the same process with others. The following sc command shows the properties of the http service. This is an example of a driver service implementing the HTTP protocol stack.

```
C:\Windows\system32>sc qc http
[SC] QueryServiceConfig SUCCESS
SERVICE NAME: http
       TYPE
                         : 1 KERNEL DRIVER
       START TYPE
                        : 3 DEMAND START
       ERROR CONTROL
                        : 1 NORMAL
       BINARY PATH NAME : system32\drivers\HTTP.sys
       LOAD ORDER GROUP :
       TAG
                         : 0
       DISPLAY NAME
                       : HTTP
       DEPENDENCIES
                        :
       SERVICE START NAME :
```

By contrast, the following is an example of a typical Windows Service using its own binary which resides in a user defined directory. This is a standard service that will be displayed in the MMC Windows Services console:

```
C:\Windows\system32>sc qc usersvc
[SC] QueryServiceConfig SUCCESS
SERVICE NAME: usersvc
       TYPE
                        : 110 WIN32 OWN PROCESS (interactive)
       START TYPE
                       : 3 DEMAND START
                       : 1 NORMAL
       ERROR CONTROL
       BINARY_PATH_NAME : C:\servicedir\svc.exe
       LOAD ORDER GROUP :
       TAG
                        : 0
                       : UserService
       DISPLAY NAME
       DEPENDENCIES
                       :
       SERVICE START NAME : LocalSystem
```

The Service Control Manager (SCM) is the key component of the operating system responsible for providing a management interface to services.



1.1 Windows Service Accounts

In order for a service to operate successfully, a system or a user account needs to be associated with it. Most often services run under the context of the following built-in system accounts:

- Local System (Also referred to as SYSTEM)
- Network Service
- Local Service

However, they can also run under the context of any other user account. The decision on the type of the account a service is associated with, is key for the security posture of the service and consequently the system's. From a security perspective, the account under which a service runs is crucial. This is because the user account permissions on the system dictate what resources the service can access and what operations it can perform. Consequently, if the service gets compromised, any code would run under the same context as the user that the service is associated with. A very common mistake often observed in Windows Services is related with this choice. A service should always follow the least privilege principle and the chosen account should just have the permissions necessary for it to operate.

In many cases, particularly in enterprise software where Windows Services support the applications, a service account is required on the system where they are installed. A common misconception is that these accounts should be added to an Administrative group (Local or Domain), due to the belief that only Administrators can start and stop services. This is not the case as non-administrative users can explicitly be given the required permissions to perform their tasks on a particular service, but not on every service, which is the case for administrators. This way, in the event of a compromise, it won't be possible for the attacker to gain complete control of the system, because the service account is not privileged.

When a service compromise occurs, the payload runs in the context of the service account. If this account is the SYSTEM or an Administrative account which then escalates to SYSTEM, the attacker can retrieve from the system's memory the plaintexts credentials from all the user sessions (interactive and non-interactive) on the system. Additionally the SYSTEM level access enables the retrieval of the local system's NTLM hashes. Due to the way authentication works in Windows environments, hashes and plaintext passwords are treated equally and as such either can be used to authenticate to other resources on the network. The lack of the requirement to crack the hashes could make the compromise spreading much faster. Thus it is important to always follow the least privilege principle when choosing this account.

A service should never run under a domain administrative account and also consideration should be taken if a standard domain account has to be associated with it. A dedicated local service account, which will be dictated by the same permissions as any other standard user on the system where the service operates, and explicitly assigned with only the required permissions, is a secure base to build upon. This can be extended in further hardening, so to minimise the exposed attack surface. If however a domain account is required, then a policy which restricts access to any resources irrelevant to the service should be applied.

The rest of this document describes some service areas which could be abused, if security best practice is not followed, resulting in arbitrary code execution and/or privilege escalation.



2. Auditing Windows Services

The following sections detail common errors in configuring Windows Services, and how to check for these.

2.1 Insecure File System Permissions

A service binary as with any other file on the system, resides within a directory, it has a number of access permissions and it might inherit additional permissions from its parent container. There are two common misconfigurations often identified in this area:

- The directory which contains the service binary has been either explicitly set weak permissions or has inherited insecure permissions from its parent container
- The binary itself has been explicitly set with weak permissions

The first flaw is normally discovered in multi user applications. Because of the way they are often implemented, they may not correctly store individual user data, e.g. by utilizing the %APPDATA% environment variable. Instead they opt to use the current working directory of the binary and so the permissions on this folder need to be relaxed so that all users can write to this folder. Overwriting the service binary or its DLLs, may enable users to run arbitrary code in the context of the service account. The following example shows insecure permissions set on the service directory, as the "Everyone" group has full access on it.

```
C:\Program Files>icacls TestService
TestService Everyone: (OI) (CI) (F)
NT AUTHORITY\SYSTEM: (I) (OI) (CI) (IO) (F)
BUILTIN\Administrators: (I) (OI) (CI) (IO) (F)
BUILTIN\Administrators: (I) (OI) (CI) (IO) (F)
BUILTIN\Users: (I) (RX)
BUILTIN\Users: (I) (OI) (CI) (IO) (GR,GE)
CREATOR OWNER: (I) (OI) (CI) (IO) (F)
```

Examining the binary itself returns the following:

```
C:\Program Files\TestService>dir /q svc.exe

15/12/2011 14:00 340,056 SERVER1\Administrator svc.exe

1 File(s) 340,056 bytes

C:\Program Files\TestService>icacls svc.exe

svc.exe Everyone:(I)(F)
```

In this case, the binary file (svc.exe) inherits the permissions from the parent directory as the (I) indicates.

When it comes to auditing these services, all directories and files should be checked, even if they are contained within a parent directory which does have its permissions properly set. An example of enterprise software where service binary permissions were set insecurely was found in an earlier version of Symantec's pcAnywhere [1].

Another common failure of file system permissions is related to inheritance. Even if the service installer hasn't explicitly set relaxed permissions on the service binary and directory, if inheritance is enabled, weak permissions might be enforced.



By default in Windows, regular users are not allowed to create files or directories directly under the file system root. However, they have APPEND_DATA rights on an already existing directory, allowing file overwrites. Some installers do not change the permissions if the user decides to install the software under the file system root. If a service binary is located in such a directory any authenticated user can overwrite the binary or the service DLLs, escalating their privileges. The following output shows the default permissions Windows assigns to a newly created directory called 'DangerousService' under the C:\ drive on a Windows Server 2008 R2 system.

```
C:\>cacls DangerousService

NT AUTHORITY\SYSTEM: (OI) (CI) (ID) F

BUILTIN\Administrators: (OI) (CI) (ID) F

BUILTIN\Users: (OI) (CI) (ID) R

BUILTIN\Users: (CI) (ID) (special access:)

FILE_APPEND_DATA

BUILTIN\Users: (CI) (ID) (special access:)

FILE_WRITE_DATA

CREATOR OWNER: (OI) (CI) (IO) (ID) F
```

The built-in Users group has append and write access on this directory. In some Windows versions, the output of the cacls command can sometimes be different from the previous and similar to the following:

```
C:\>cacls DangerousService
BUILTIN\Administrators:(ID)F
BUILTIN\Administrators:(OI)(CI)(IO)(ID)F
NT AUTHORITY\SYSTEM:(ID)F
NT AUTHORITY\SYSTEM:(OI)(CI)(IO)(ID)F
BUILTIN\Users:(OI)(CI)(ID)R
NT AUTHORITY\Authenticated Users:(ID)C
NT AUTHORITY\Authenticated Users:(OI)(CI)(IO)(ID)C
```

In this case the "Authenticated Users" group has change rights on the directory as the (C) at the end of the line indicates.

A handy native Windows command that returns, amongst other information, the binary paths of all the services is the following:

```
C:\>wmic service list config
...snip...
FALSE Normal badsvc C:\DangerousService\insecure.exe Own Process
```

The above command can also run remotely; however, it should run under a user who has administrative level access on the target system. When it is run locally, any user level is sufficient.

C:\>wmic /node:target_IP /user:username /password:user_pwd service list config

After the identification of these paths, for each one of them, a command like cacls or icacls should be run against both the binary and the parent directory in order to review their access rights. Windows Services will likely be located under the System32 directory where standard users have read only access. User application services will most commonly be deployed to the "Program Files" directory. Priority should be given to any service binary paths which are not located within the above directories.

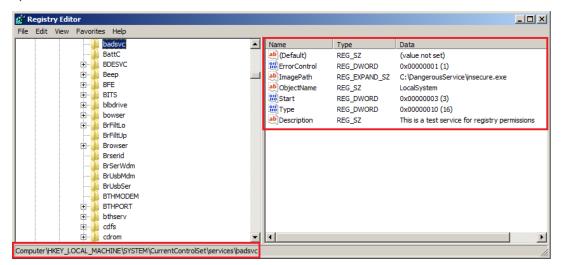


2.2 Insecure Registry Permissions

Insecure permissions can also be found in the registry keys associated with a service. As with any other securable object in the system, registry keys have DACLs (Discretionary Access Control Lists). When a service is registered with the system, a new key is created under the following registry path:

HKEY_LOCAL_MACHINE\SYSTEM\CurrentControlSet\services

The following image shows the default registry entries that describe the service and were generated by Windows upon the service's creation:



The following image shows the access permissions of the service's registry key:

🔐 Registry Editor		-o×
File Edit View Favorites Help	Permissions for badsvc Security Group or user names: Image: CREATOR OWNER Authenticated Users SYSTEM Administrators (SYSTEM1\Administrators) Image: Users (SYSTEM1\Users)	x permissions ecure.exe
Browser Brserid BrSerWdm BrUsbMdm Computer (HKEY_LOCAL_MACHINE\SYSTEM\CurrentCor	Add Remove Permissions for Authenticated Users Allow Deny Full Control Read Special permissions Image: Control Special permission sp	
	For special permissions or advanced settings, click Advanced. Advanced Learn about access control and permissions OK Cancel Apply	



In this instance we observe that the members of the "Authenticated Users" group have been assigned with "Full Control" over the key. Any authenticated user could compromise the service and escalate privileges by modifying the string of the ImagePath value to point to a binary of their choosing.

The Sysinternals Accesschk tool [2] is highly recommended to assess any sort of permissions more efficiently. Accesschk is not limited to registry keys; it also enables the user to view the access lists of different Windows objects such files, processes, users and groups, and services. One of the most useful features of the tool is that it returns objects to which a particular user or group may have write access. The following example returns the registry keys under the HKLM\System\CurrentControlSet\services registry key that the "Authenticated Users" group have write access to.

```
C:\>accesschk "authenticated users" -kvuqsw hklm\System\CurrentControlSet\services
RW HKLM\System\CurrentControlSet\services\badsvc
KEY ALL ACCESS
```

Other built-in groups, such as Everyone and Users, as well as any user defined groups which contain low privilege users, should be examined. Additionally nested group memberships should be evaluated as they may lead again to weak permissions. In order to query for all the users/groups that have write access to the services key and its subkeys, run the following command:

C:/>accesschk -kvuqsw hklm/System/CurrentControlSet/services > svc_reg_perms.txt

Insecure registry permissions are less likely to be present due to the fact that by default Windows grant write access to the services registry key only to administrative level users. However, it is recommended that this part of the system is always covered in service assessments.



2.3 Insecure Named Pipes Permissions

Another service element that can be abused, in attempt to escalate privileges or execute arbitrary code, are any named pipes which may be associated with it. As with any other securable object in Windows, the system performs an access check before granting access to the object. Similar to the file system permissions, in a named pipe's Discretionary Access Control List (DACL) may offer an interface to the system in the context of the service account. For more information on Named Pipe security and access rights, refer to this MSDN article.

A quick way to assess named pipe access rights is with SysnternalsProcess Explorer [3]. Once running, switch to Handle view and from the lower pane select the named pipe object. The following example shows the permissions of the vmware-authdpipe object for the VMware Authorisation service (vmware-authd.exe).

vmwa	re-authd.exe	1492		6,068 K	5,636 K NT AUTHORITY\SYSTEM	VMware Authorization Sen	vice VMw	vare, Inc. 0
vmnet	dhcp.exe	3200		1,388 K	2,160 K NT AUTHORITY\SYSTEM	VMware VMnet DHCP ser	vice VMw	vare, Inc. C
vmnat	.exe	1924	< 0.01	2,820 K	3,796 K NT AUTHORITY\SYSTEM	VMware NAT Service	VMw	vare, Inc. C
Isass.exe		528	0.01	7,480 K	10,216 K NT AUTHORITY\SYSTEM	Local Security Authority Pr	ocess Micro	osoft Corporation 0
sm.exe		536		2,748 K	2,684 K NT AUTHORITY\SYSTEM	\Device\NamedPipe\vmwar	e-authdnine Pronerties	? ×
+ Csrss.exe		468	0.11	15,668 K	13,312 K NT AUTHORITY\SYSTEM	(betrice (numeri pe (trinital	e addiopiper roperaco	
📓 winlogon.exe		620		2,236 K	3,056 K NT AUTHORITY\SYSTEM	Details Security		
explorer.exe		1384	0.07	82,472 K	74,796 K KPC\kostas			1
■ RIMBBLaund	chAgent.exe	•				Group or user names:		
-	1					Authenticated Users		
Туре	Name 🔺					_		
Mutant	\BaseNamedObjects\WSearch	hldxPi_Pe	rf_Library	y_Lock_PID_5d4				
Desktop	\Default							
File	\Device\Afd							
File	\Device\Afd							
File	\Device\Afd							
File	\Device\KsecDD						Add	. Remove
File	\Device\NamedPipe\vmware-a	authdpipe	1					
File	\Device\vmx86					Permissions for Authenticated	Lleare All	low Deny
Directory	\KnownDlls							
Directory	\KnownDlls32					Delete	ſ	
Directory	\KnownDlls32					Execute	Г	
WindowStation	\Windows\WindowStations\Se					Synchronize		
WindowStation	\Windows\WindowStations\Se	ervice-0x()-3e7\$			Query State		
File	C:\Windows							쓰 브 –
File	C:\Windows\SysWOW64					Modify State	Ŀ	
File	C:\Windows\SysWOW64\con	fig\syster	nprofile∖∕	AppData\Roaming\VMwa	re			
File	C:\Windows\SysWOW64\en-U	JS\Keme	Base.dll	.mui		For special permissions or adv Advanced.	vanced settings, click	Advanced
File	C:\Windows\Temp\vmware-S	YSTEM\w	mauthd.l	og		Advanced.		
File	C:\Windows\winsxs\x86_micro	soft.vc90).crt_1fc8	Bb3b9a1e18e3b_9.0.3072	29.6161_none_50934f2ebcb7eb57	Learn about access control a	nd nominations	
File	C:\Windows\winsxs\x86_micro	soft.vc90).crt_1fc8	Bb3b9a1e18e3b_9.0.3072	29.6161_none_50934f2ebcb7eb57	Learn about access control a		
File	C:\Windows\winsxs\x86_micro	soft.vc90).crt_1fc8	Bb3b9a1e18e3b_9.0.3072	29.6161_none_50934f2ebcb7eb57			OK
File	C:\Windows\winsxs\x86 micro	soft.vc90).crt 1fc8	3b3b9a1e18e3b 9.0.3072	29.6161 none 50934f2ebcb7eb57			OK
File					29.6161_none_50934f2ebcb7eb57			

The DACL is present and contains one entry (Authenticated Users). After examining another service we get the following result.

	eMobileBroadband_Service.exe	1684	1,872 K		AUTHORITY\SYS			
sqlwrite		1728	2,176 K		AUTHORITY\SY	Dourico	NamedPipe\OrangeMobileBroadband_Service Properties	۳i
svchos		1748	2,400 K	4,836 K NT	AUTHORITY\LC	Device	(nameuripe (orangeriobilebroauband_Service Properties	기
NisSrv	r.exe	•				Details	Security	
Туре	Name 🔺						Provide a second state of the second state of	11
Directory	\BaseNamedObjects						The requested security information is either unavailable or can't be displayed.	IГ
Mutant	\BaseNamedObjects\RasPbFile	a					o displayed.	
Section	\BaseNamedObjects\windows_	_shell_global_counters						
Desktop	\Default							
File	\Device\KsecDD							
File	\Device\NamedPipe\OrangeMo	obileBroadband_Service	3					
Directory	\KnownDlls		-					
Directory	\KnownDlls32							
Directory	\KnownDlls32							
WindowStation	\Windows\WindowStations\Set							
WindowStation	\Windows\WindowStations\Set	rvice-0x0-3e7\$						
	C:\Windows							
	C:\Windows\SysWOW64							
Key	HKLM							
Key	HKLM\SOFTWARE\Microsoft\							
	HKLM\SOFTWARE\Microsoft\							
	HKLM\SOFTWARE\Wow6432							
	HKLM\SOFTWARE\Wow6432							
Key	HKLM\SYSTEM\ControlSet001							
	HKLM\SYSTEM\ControlSet001							
	HKLM\SYSTEM\ControlSet001							
	HKLM\SYSTEM\ControlSet001							11
	HKLM\SYSTEM\ControlSet001	I\Control\CLASS\{4D36	E96D-E325-11CE-BF	C1-08002BE103	18}\0003			
	HKLM\SYSTEM\ControlSet001						OK	11
Key	HKLM\SYSTEM\ControlSet001	i\Control\CLASS\{4D36	E96D-E325-11CE-BF	C1-08002BE103	18}\0005		· · · · · · · · · · · · · · · · · · ·	

In this instance, we see that the Orange mobile broadband service which runs under the SYSTEM account implements a named pipe (\Device\NamedPipe\OrangeMobileBroadband_Service) with an empty DACL.

A tool for quickly examining named pipe access rights is called pipesec [4]. In recent Windows versions it should be executed from an elevated shell. Running the tool without any parameters lists all the named pipes of a system. Providing a specific named pipe as an argument returns that pipe's access rights.



Administrator: C:\Windows\system32\cmd.exe - pipesec \\.\pip	e\OrangeMobileBroadband_Service
C:\>pipesec \\.\pipe\OrangeMobileBroadband_Servi	ce 🔺
Win32 Pipe Security Viewer V1.0 Copyright(C) 2002-2003 Craig.Peacock@beyondlogic Looking up SecurityDescriptor of \\.\pipe\Orange Getting the Discretionary Access-Control List (D DACL is NULL. Generating Default Descriptor.	.org MobileBroadband_Service ACL>.
	BeyondLogic Pipe Security Editor - \\.\pipe\OrangeMobi?X
	Pipe Object
	Group or user names:
	& Everyone
	A <u>d</u> d <u>R</u> emove
	Permissions for Everyone Allow Deny
	Full Access
	Special permissions
	For special permissions or advanced settings, <u>Advanced</u>
	Learn about access control and permissions
	OK Cancel Apply

The output of the command shows that the named pipe's DACL is NULL and that the Everyone group is granted FULL_ACCESS. Consequently any low privileged user can interface with the named pipe. Named pipe vulnerabilities are worse than the typical local service privilege escalation, as they usually can be exploited remotely if a valid account on the target system is known. An advisory published by MWR [5] describes the technical details of the above vulnerable named pipe.



2.4 Insecure Service Permissions

Windows Services, just as files or other securable objects, have a DACL associated with them that dictates what actions users or groups can perform. Windows natively allows the review and/or modification of these permissions through Microsoft's Management Console Security Configuration and Analysis snap-in. The following screenshot shows the service access rights of the Print Spooler service.

Group or user names:		
SYSTEM		
Administrators (SYSTEM	M1\Administrators)	
	2009 - C. S.	
	Add	Remove
Permissions for Authenticate		
Jsers	Allow	Deny
Full Control Read		H 🔺
1997	N	
Start, stop and pause Write	H	
Delete		
Special permissions		
	vanced settings,	Advanced
For special permissions or ad click Advanced		

Similarly to file access rights, selecting the "Advanced" view returns a full listing of each individual service access rights.



Permission Entry for Print Spooler Object		×
Name: Authenticated Users		Change
Apply to: This object only		7
Permissions:	Allow	Deny
Query status Enumerate dependents Start Stop Pause and continue Interrogate User-defined control Delete Read permissions Change permissions Take ownership		
Apply these permissions to objects a containers within this container only <u>Managing permissions</u>		Clear All
	ОК	Cancel

In order to audit the services DACLs, Accesschk is again the tool of choice. To assess the DACLs of all services present on system run the following command:

C:\>accesschk.exe -quvcw * > services_DACLs.txt

This will return the DACLs of every service. If one in particular is to be audited the following can be run instead:

```
C:\>accesschk.exe -quvcw ServiceName
```

An example of an insecure access assignment follows, where the "Authenticated Users" group is allowed to change the service's configuration and restart the service.

```
badsvc
Medium Mandatory Level (Default) [No-Write-Up]
RW NT AUTHORITY\SYSTEM
    SERVICE_ALL_ACCESS
RW BUILTIN\Administrators
    SERVICE ALL ACCESS
RW NT AUTHORITY\Authenticated Users
    SERVICE_QUERY_STATUS
    SERVICE_QUERY_CONFIG
    SERVICE_CHANGE_CONFIG
    SERVICE_INTERROGATE
    SERVICE_ENUMERATE_DEPENDENTS
    SERVICE_PAUSE_CONTINUE
    SERVICE_START
```



SERVICE_STOP SERVICE_USER_DEFINED_CONTROL READ_CONTROL

If the service runs under a higher privileged account than the user then a privilege escalation attack is possible.

```
C:\>sc qc badsvc
[SC] QueryServiceConfig SUCCESS
SERVICE NAME: badsvc
                     : 10 WIN32_OWN_PROCESS
      TYPE
       START TYPE
                       : 3 DEMAND START
       ERROR_CONTROL
                      : 1 NORMAL
       BINARY PATH NAME : C:\DangerousService\insecure.exe
       LOAD ORDER GROUP :
       TAG
                        : 0
       DISPLAY NAME
                       : badsvc
       DEPENDENCIES
                       :
       SERVICE START NAME : LocalSystem
```

To exploit the issue, any user who is successfully authenticated with the system could run the following set of commands to add a new local administrator that they control and then clean up:

```
C:\>sc config badsvc binpath= "cmd /c net user hacker S3cr3t /add"
C:\>sc stop badsvc
C:\>sc start badsvc
C:\>sc config badsvc binpath= "cmd /c net localgroup administrators hacker /add"
C:\>sc stop badsvc
C:\>sc start badsvc
C:\>sc config badsvc binpath= "C:\DangerousService\insecure.exe"
C:\>sc stop badsvc
C:\>sc start badsvc
```



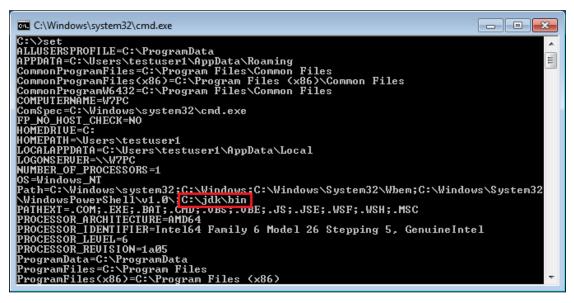
2.5 Missing DLLs

Another issue linked to Windows Services that could potentially enable an attacker to execute arbitrary code under the context of the service account is related to Dynamic Link Libraries (DLLs). As with any other Windows binary, when a service binary runs it requires a number of DLLs to function properly. These DLLs are mapped into the service process memory space at runtime. However, sometimes for various reasons (e.g. code debugging, backwards compatibility, bad coding practices), an application tries to load DLLs in an insecure way. This includes DLLs that might not exist on the system or those that are called without using a fully qualified path. This opens a window of opportunity for the service to be compromised and potentially for privileges to be escalated. By default in Windows when an application loads a DLL by name, the system will search for it in a predefined directory list which is called DLL search order. In 32bit Windows the search order is the following:

- 1. The directory from which the application loaded
- 2. The Windows 32bit System directory (C:\Windows\System32)
- 3. The Windows 16bit System directory (C:\Windows\System)
- 4. The Windows directory (C:\Windows)
- 5. The current working directory (CWD)
- 6. The directories in the System PATH variable
- 7. The directories in the User PATH variable

If the permissions in any of the above directories are not properly set, a user with write access on them could drop a DLL, containing arbitrary code, named the same as the expected DLL to be executed when it is loaded by the service. This attack is known as DLL high jacking. More details for the Windows DLL search order can be found in this MSDN article. It also offers a more stealthy persistence mechanism the DLL is loaded in the context of an existing service. Additionally it could potentially bypass integrity monitoring software as it does not involve modification of existing files, which would be detected.

From an auditing perspective, at a permission level, it is important that all directories of the DLL search order be assessed, with particular attention to the members of the PATH variable (System and User) and the current working directory. The following image highlights Java JDK's binary directory that is contained in the System's PATH variable:





A review of the permissions of the JDK binary directory reveals that the "Authenticated Users" group has inherited change rights on it. This opens the exploitation window for standard system users to potentially escalate their privileges.

ev. C:\Windows\sys	tem32\cmd.exe	- • ×
BU NT NT BU	\jdk\bin ILTIN\Administrators:(I)(F) ILTIN\Administrators:(I)(OI)(CI)(I0)(F) AUTHORITY\SYSTEM:(I)(F) AUTHORITY\SYSTEM:(I)(OI)(CI)(I0)(F) ILTIN\Users:(I)(OI)(CI)(RX) AUTHORITY\Authenticated Users:(I)(M) AUTHORITY\Authenticated Users:(I)(OI)(CI)(I0)(M)	
Successfully j	processed 1 files; Failed processing 0 files	
::\>		

In order to detect DLL calls directly from the binary, the Sysinternals Process Monitor [6] application offers a quick way to audit a binary at runtime for various read and write operations, including file system calls. By setting a filter for the service process name and monitoring the file system operations, we observe the failed attempt as 'FILE_NOT_FOUND' in the results column. This allows us to identify calls to missing DLLs. In the example below the service attempts to load "symcagntctl.dll" but the file is not found on the system.

<u>F</u> ile <u>E</u> dit E <u>v</u> ent Fi <u>l</u> ter	<u>T</u> ools <u>O</u> ptions <u>H</u> elp		
🚅 🖬 💸 🗗 🖾	🗢 🔺 🚱 🗉 🛤 🀬 🎎 🗟 🎝 📠		
Time Process Name	PID Operation Path	Result	Detail
4:24:3 El service.exe	1200 🛃 Query Security File C:\Windows\System32\msvcr100.dll	BUFFER OVERFL	Information: Owner
4:24:3 El service.exe	1200 🔜 Query Security File C:\Windows\System 32\msvcr100.dll	SUCCESS	Information: Owner
4:24:3 📰 service.exe	1200 C:\Windows\System32\msvcr100.dll	SUCCESS	
4:24:3 💽 service.exe	1200 🛃 QueryNameInfoC:\Program Files\Sample Service\service.exe	SUCCESS	Name: \Program Fil
4:24:3 Eservice.exe	1200 CreateFile C:\Program Files\Sample Service\symcagntct1.dll	NAME NOT FOUND	Desired Access: R
1:24:3 🔜 service.exe	1200 CreateFile C:\Windows\System32\symcagntctl.dll	NAME NOT FOUND	Desired Access: R
:24:3 📰 service.exe	1200 🗟 Create File C:\Windows \System \symcagntctl.dll	NAME NOT FOUND	Desired Access: R
1:24:3 📰 service.exe	1200 KreateFile C:\Windows\symcagntctl.dll	NAME NOT FOUND	Desired Access: R
1:24:3 📰 service.exe	1200 🛃 Create File C:\Program Files \Sample Service \symcagntctl.dll	NAME NOT FOUND	Desired Access: R
1:24:3 📰 service.exe	1200 🛃 Create File C:\Windows \System 32 \symcagntct1.dll	NAME NOT FOUND	Desired Access: R
4:24:3 💽 service.exe	1200 🛃 CreateFile C:\Windows\symcagntctl.dll	NAME NOT FOUND	Desired Access: R
4:24:3 💽 service.exe	1200 🛃 CreateFile C:\Windows\System32\wbem\symcagntctl.dll	NAME NOT FOUND	Desired Access: R
4:24:3 Elservice.exe	1200 CreateFile C:\Windows\Svstem32\WindowsPowerShell\v1.0\svmcaon		Desired Access: R
1:24:3 🔜 service.exe	1200 🛃 CreateFile C:\jdk\bin\symcagntctl.dll		Desired Access: R
4:24:3 El service.exe	1200 🛃 QueryNameInfoC:\Windows\System32\apphelp.dll	SUCCESS	Name: \Windows\
4:24:3 🔳 service.exe	1200 🛃 QueryNameInfoC:\Windows\System32\KernelBase.dll	SUCCESS	Name: \Windows\
1:24:3 💽 service.exe	1200 🛃 QueryNameInfoC:\Windows\System32\kemel32.dll	SUCCESS	Name: \Windows\
1:24:3 💽 service.exe	1200 🛃 QueryNameInfoC:\Windows\System32\ntdll.dll	SUCCESS	Name: \Windows\
4:24:3 🔳 service.exe	1200 🛃 Close File C:\Program Files \Sample Service	SUCCESS	

The highlighted part of the output shows Windows going through the DLL search order, including the JDK's binary directory.

The service binary and DLLs should also be examined using static and dynamic analysis techniques. The analysis can provide information that the above method cannot, such as missing DLL dependencies of existing DLLs that occur upon the service's startup. In [7] the DLL hijacking technique is described, taking the example of the failed attempt of the "IKE and AuthIP IPsec Keying Modules" service to load wlbsctrl.dll on a Windows 7 build. This is the issue exploited by Metasploit's ikeext_service module [8].



2.6 Unquoted Service Binary Paths

Another common misconfiguration that can be found in Windows Services is related to unquoted paths that contain spaces. The issue arises because of the way Windows interprets such paths. If the path is not enclosed in quote marks, its interpretation becomes ambiguous. The operating system will first attempt to run the binary from the path ending at the first space character, then the second, and so on. For example, when attempting to run the following program:

C:\Program Files\Service Directory\binary name.exe

Windows tries to interpret the different paths (highlighted in bold) in the following order:

- 1. C:\Program.exe Files\Service Directory\binary name.exe
- 2. C:\Program Files\Service.exe Directory\binary name.exe
- 3. C:\Program Files\Service Directory\binary.exe name.exe
- 4. C:\Program Files\Service Directory\binary name.exe

MSDN's page for the CreateProcess API function [9] gives more details about the issue, at the section where the lpApplicationName parameter is described. Successful exploitation takes advantage of the logic flaw in the way that the lpApplicationName parameter is handled. This has been a known issue for some time now, but it hasn't been fixed as it is probably related to core system internal functions and as such it is considered normal behaviour. The following example demonstrates a service that contains a space in the binary path and is not enclosed within quotes.

```
C:\>sc qc unquotedsvc
[SC] QueryServiceConfig SUCCESS
SERVICE NAME: unquotedsvc
       TYPE
                          : 10 WIN32 OWN PROCESS
       START TYPE
                          : 3
                                DEMAND START
       ERROR CONTROL
                          : 1
                              NORMAL
       BINARY PATH NAME : C:\Service Directory\launcher svc.exe
       LOAD ORDER GROUP :
                          : 0
       TAG
       DISPLAY NAME
                          : UnquotedSvc
       DEPENDENCIES
                          :
       SERVICE START NAME : LocalSystem
```

If an attacker could copy a file called service.exe or launcher.exe and place it on C:\or C:\Service Directory\launcher.exe respectively, this would cause Windows to run the malicious executable in the user context of the service account at the next service restart. For this attack to succeed, the attacker must have write access to any directories along the path to the binary, in order to be able to drop the executable with the proper name and gain code execution. So there are two requirements for the attack to succeed. The Metasploit Framework includes the following post exploitation module:

exploit/windows/local/trusted service path

This module enables an attacker to potentially escalate privileges by exploiting unquoted service binary paths.

It is recommended that all paths to services are enclosed in quote characters. This will ensure Windows will only attempt to locate the binary at the desired path. In order to review the services for unquoted binary paths, the following wmic command can be used locally on a system by both low and high privileged users:



```
C:\>wmic service list config
...snip...
FALSE Normal UnquotedSvc C:\Service Directory\launcher svc.exe
FALSE Normal SQLWriter "C:\Program Files\Microsoft SQL Server\90\Shared\sqlwriter.exe"
```

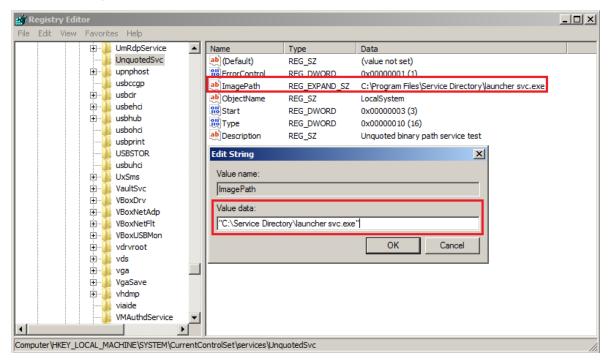
The above output shows a quoted and an unquoted binary path of two different services. The command can also run remotely but in this case administrative level of access is required:

C:\>wmic /node:target IP /user:admin user /password:admin password service list config

From the above output the user can quickly identify which binary paths are not quoted, in order to proceed with the fix. For this vulnerability, the fix is straightforward: it does not require any code modifications and can be applied manually. One can navigate under the following registry location where Windows keeps an entry for every service registered with the system:

HKLM\System\CurrentControlSet\services

Then find the service in question and change the value of the corresponding "ImagePath" key to be enclosed within double quotes.



Running the sc command again confirms the resolution of the issue:

```
C:\>sc qc unquotedsvc
[SC] QueryServiceConfig SUCCESS
SERVICE_NAME: unquotedsvc
       TYPE
                          : 10 WIN32 OWN PROCESS
        START TYPE
                          : 3
                                DEMAND START
        ERROR CONTROL
                          : 1 NORMAL
        BINARY PATH NAME
                          : "C:\Service Directory\launcher svc.exe"
        LOAD ORDER GROUP
                           :
        TAG
                           : 0
```



DISPLAY_NAME : UnquotedSvc DEPENDENCIES : SERVICE_START_NAME : LocalSystem



3. Service Exploitation

The exploitation of most flaws in a service that have been described so far involves the replacement of the service binary either by overwriting the file or by changing the service's configuration. Windows services require the use of specific functions and structures which produce a binary in a format that the Windows Service Manager expects. Using arbitrary executables results in unreliable execution because the Windows Service Manager may kill processes that do not respond in the expected manner. It is therefore recommended to use binaries that adhere to the service definition.

The Metasploit framework can produce such binaries on the fly, using the exe-service type in the msfencode or msfvenom or generate commands. However in some more complex scenarios, such as custom payloads or non-networked systems, the Metasploit payloads do not offer enough flexibility. Also without any obfuscation they are detectable by Anti-Virus software due to the known stubs. Using a service wrapper instead, can deal with these issues easier. The following C code is an example of such a wrapper.

```
#include <windows.h>
#include <stdio.h>
#define SLEEP TIME 5000
SERVICE STATUS ServiceStatus;
SERVICE STATUS HANDLE hStatus;
void ServiceMain(int argc, char** argv);
void ControlHandler(DWORD request);
typedef short (CALLBACK* FuncType)(LPCTSTR);
int Run()
{
/* Code goes here e.g.
    system("net user servicetest Secret /ADD");
    system("net localgroup Administrators servicetest /ADD");
    return 0;
*/
}
int main()
{
   SERVICE TABLE ENTRY ServiceTable[2];
   ServiceTable[0].lpServiceName = "ServiceNameGoesHere";
   ServiceTable[0].lpServiceProc = (LPSERVICE MAIN FUNCTION)ServiceMain;
   ServiceTable[1].lpServiceName = NULL;
    ServiceTable[1].lpServiceProc = NULL;
    StartServiceCtrlDispatcher(ServiceTable);
    return 0;
```

MWRI PUBLIC



```
void ServiceMain(int argc, char** argv)
{
   ServiceStatus.dwServiceType = SERVICE WIN32;
   ServiceStatus.dwCurrentState
                                    = SERVICE_START_PENDING;
   ServiceStatus.dwControlsAccepted = SERVICE ACCEPT STOP | SERVICE ACCEPT SHUTDOWN;
   ServiceStatus.dwWin32ExitCode
                                    = 0;
   ServiceStatus.dwServiceSpecificExitCode = 0;
   ServiceStatus.dwCheckPoint
                                     = 0;
   ServiceStatus.dwWaitHint
                                      = 0;
   hStatus = RegisterServiceCtrlHandler("ServiceNameGoesHere",
(LPHANDLER FUNCTION)ControlHandler);
   Run ();
   ServiceStatus.dwCurrentState = SERVICE RUNNING;
   SetServiceStatus (hStatus, &ServiceStatus);
   while (ServiceStatus.dwCurrentState == SERVICE RUNNING)
    {
            Sleep(SLEEP TIME);
   }
   return;
}
void ControlHandler(DWORD request)
{
   switch(request)
   {
       case SERVICE CONTROL STOP:
                   ServiceStatus.dwWin32ExitCode = 0;
           ServiceStatus.dwCurrentState = SERVICE STOPPED;
           SetServiceStatus (hStatus, &ServiceStatus);
           return;
       case SERVICE CONTROL SHUTDOWN:
           ServiceStatus.dwWin32ExitCode = 0;
           ServiceStatus.dwCurrentState = SERVICE STOPPED;
           SetServiceStatus (hStatus, &ServiceStatus);
           return;
       default:
          break;
   }
   SetServiceStatus (hStatus, &ServiceStatus);
   return;
```



4. Summary

When it comes to Windows Services, a number of misconfigurations and bad security practices can offer an attacker the opportunity to execute arbitrary code and escalate privileges. On fully patched systems, this vector can be an attacker's best bet. This article has sought to describe the most common implementation pitfalls of Windows Services, excluding memory corruption vulnerabilities, and to demonstrate how to identify them.

As we've seen, there are a number of ways in which misconfigured services could be compromised. There are five main areas related to the implementation of a service that can impact on the security of a system:

- File system/registry permissions
- Named Pipes permissions
- Service permissions
- Missing DLLs
- Unquoted service binary paths

Successful exploitation results in arbitrary code execution whilst bypassing most of the protections that the operating system enforces. Understanding the importance of this part of the system and the impact it has on the overall security posture, as well as how to assess it, is key to both attack and defence perspectives.



5. References

[1] Symantec pcAnywhere insecure file permissions local privilege escalation (CVE-2011-3479). Available:

http://www.exploit-db.com/exploits/18823

[2] Windows Sysinternals AccessChk. Available: <u>http://technet.microsoft.com/en-gb/sysinternals/bb664922.aspx</u>

[3] Windows Sysinternals Process Explorer. Available: <u>http://technet.microsoft.com/en-gb/sysinternals/bb896653.aspx</u>

[4] Win32 Pipe Security Editor Windows NT/2000/XP. Available: http://retired.beyondlogic.org/solutions/pipesec/pipesec.htm

[5] WebToGo 3G Dongle Software - Named Pipe Arbitrary Command Execution. Available: <u>https://labs.mwrinfosecurity.com/advisories/2013/02/27/webtogo-3g-dongle-software---named-pipe-arbitrary-</u> <u>command-execution</u>

[6] Windows Sysinternals Process Monitor. Available: <u>http://technet.microsoft.com/en-gb/sysinternals/bb896645.aspx</u>

[7] Elevating privileges by exploiting weak folder permissions. Available: <u>http://www.greyhathacker.net/?p=738</u>

[8] IKE and AuthIP IPsec Keyring Modules Service (IKEEXT) Missing DLL Metasploit module. Available: http://www.rapid7.com/db/modules/exploit/windows/local/ikeext_service

[9] Windows CreateProcess API function. Available: <u>http://msdn.microsoft.com/en-us/library/windows/desktop/ms682425(v=vs.85).aspx</u>